
community table

i

reference guide 10.24.2022

what is community table





what is community table

Designed for Teknion by Michael Vanderbyl, the Community Table is a model of simple, straightforward design, with substantial proportions to act as a focus for the space. It is an architectural anchor that invites people to gather and indulge in deeper social and work interactions.

Access to power/data is transparent, provided via a central trough. The finishes and dimensions of the table can be customized to meet clients' exact requirements. Minimal and yet warm, this well-crafted wood table is ideal for the new human-centered workplace, one that references the domestic environment; one that is informal and collaborative.

A model of simple design, that is about people.



community table



PRODUCT FEATURES

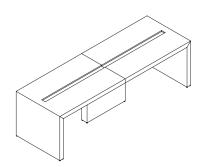
- Heights:
- 36" Counter Height
- 42" Bar Height
- Widths: 96" 216"
- Depths: 36", 48" and 60"
- Includes a centered plinth base below the surface for routing cables to floor power
- Available with an integrated TV Lift, lifting mechanism and remote
- Options for electrical include modules that are black with silver trim. Each module includes: 2 simplex power, along with USB-A, USB-C and a 120" power cord with plug
- Finishes:
- Flintwood (not available with Cathedral grain Flintwood)
- Rustic Oak, Veneer 2/3, Veneer 4
- Custom Stains upon request

TABLE SECTIONS

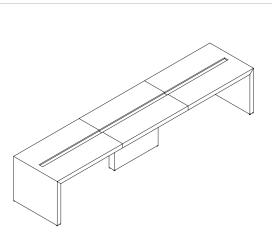
The Community Table will come in one, two or three sections depending on the width.



96" width will have one table section



120" - 144" widths will have two table sections



168" - 216" widths will have three table sections



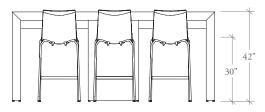
power and USB module

RECOMMENDED SEAT HEIGHTS

The Worksurface and End Panels have a 4" thickness which should be taken into consideration when determining clearance below the worksurface.




24" seat height is recommended for 36" counter height tables



30" seat height is recommended for 42" bar height tables

TABLE OCCUPANCY

The following demonstrates the maximum table occupancy to allow for adequate personal and working space.

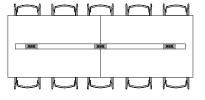


F N AF (1000) [NBR] 4

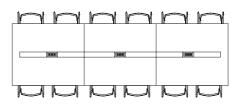
96" wide

6 seats maximum

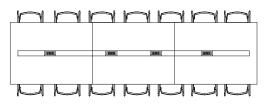
120" wide 8 seats maximum

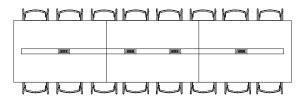


144" wide 10 seats maximum



168" wide 12 seats maximum





192" wide 14 seats maximum

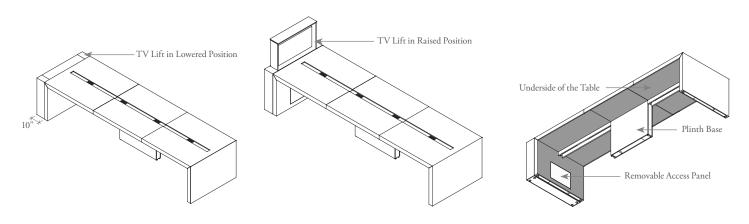
216" wide 16 seats maximum

community table

TV LIFT OPTION

The TV Lift option seamlessly hides a TV in the table when not in use, but provides convenient access to technology when collaborating

- Installed at one end of the table and will add 10" to the overall table width
- Includes an access panel in the base
- Available on 48' and 60" deep tables only
- Does not include the TV or TV mounting hardware
- The recommended TV dimension should not exceed:
- 25 1/2" high
- 41" wide on 48" deep tables
- 43 1/2" wide on 60" deep tables
- Includes an HDMI Connector in one of the electrical outlet locations



COMMUNITY TABLE CATALOG (CWCT) PRICING

Height	Width	# of Table Sections	Number of Power/USB Modules (if specified)	36" Depth Flintwood / Veneer Finish	48" Depth Flintwood / Veneer Finish	60" Depth Flintwood / Veneer Finish
36"	96"	1	2	34462 / 34462	37169 / 38213	n/a
36"	120"	2	2	41676 / 42656	45966 / 47116	48844 / 50160
36"	144"	2	3	n/a	48691 / 49974	51775 / 53245
36"	168"	3	3	n/a	57778 / 59232	61859 / 63394
36"	192"	3	4	n/a	60695 / 62273	64836 / 66658
36"	216"	3	4	n/a	65303 / 67007	67857 / 69555
						1
42"	96"	1	2	35219 / 36168	37995 / 39098	n/a
42"	120"	2	2	42433 / 43465	46791 / 48002	49736 /51125
42"	144"	2	3	n/a	49513 / 50861	52664 /54209
42"	168"	3	3	n/a	58607 / 60109	62627 /64357
42"	192"	3	4	n/a	61517 / 63168	65651 /67543
42"	216"	3	4	n/a	66130 / 67898	68747 /70521

Electrical Modules with Power, USB-A and USB-C, add 934

TV Lift Option for 36" Height tables is 17668 for 48" depths and 18314 for 60" depths

TV Lift Option for 42" Height tables is 17957 for 48" depths and 18674 for 60" depths